

Comfort and convenience make this Manumed couch the ideal examination couch



The treatment couch for everyone. The large back section makes this couch a combination of adjustability and sitting comfort. You can change from lying face up to sitting without any need for the patient to get off. This makes this couch popular not only with physiotherapists, but also with medical practitioners and aestheticians. The Manumed Comfort offers them an unrivalled examination couch in their practice or studio.



"Comfort and convenience make this Manumed the ideal examination couch."

- Extra large back section makes this product the ideal examination couch
- Easy change from sitting to lying position with gas spring support
- Wheel raising mechanism for easy movement of the couch
- Height can be adjusted hydraulically (no mains lead needed) or electrically (very convenient, smooth and quick)
- Independently adjustable leg sections (optional)



#### ORDERING DATA

#### Type

612 Manumed Comfort, hydraulic H/L

622 Manumed Comfort, electric H/L

Manumed Comfort with electrical backsection adjustment, electric H/L







### Manumed Comfort with adjustable leg sections

#### Type

Manumed Comfort with seperate leg sections, hydraulic H/L

Manumed Comfort with seperate leg sections, electric H/L H/L



#### ORDERING DATA



#### TECHNICAL SPECIFICATIONS

Size tabletop (lxw): 200 x 67 cm

(for type 612, 622 and 632 optional 80 cm width)

Height adjustment: 46-99 cm electric

46-96 cm hydraulic

Lifting time (min.-max.): approximately 18 sec.

Lifting capacity: 200 kg

(electrical motor optional 250 kg)

Power supply: 120/230VAC 50/60 Hz

Current consumption: 2.0 A max.

NOTE: ALL-AROUND OPERATION IS AN OPTION.

DE LUXE UPHOLSTERY IS AN OPTION.

This is a medical device 
It complies with all applicable medical regulations. For more details please consult the

**C €** instructions for use (downloadable via www.enraf-nonius.com).



Manumed Colours OPTIONS<sup>(1)</sup>


A matching Enraf-Nonius couch for every interior. As in other practices, a pleasant ambience is important in physiotherapy practices. Clients must feel comfortable in the room where they are being treated. As each practice is furnished differently and has its own colour scheme, we regard it as important for the treatment couches to fit in with your look and feel. That is why we can manufacture our treatment couches in several frame and upholstery colours. Our imitation leather upholstery contains no phthalates and is flame retardant – a unique combination that makes this material suitable for medical use!











# Manumed Colours LIFESTYLE











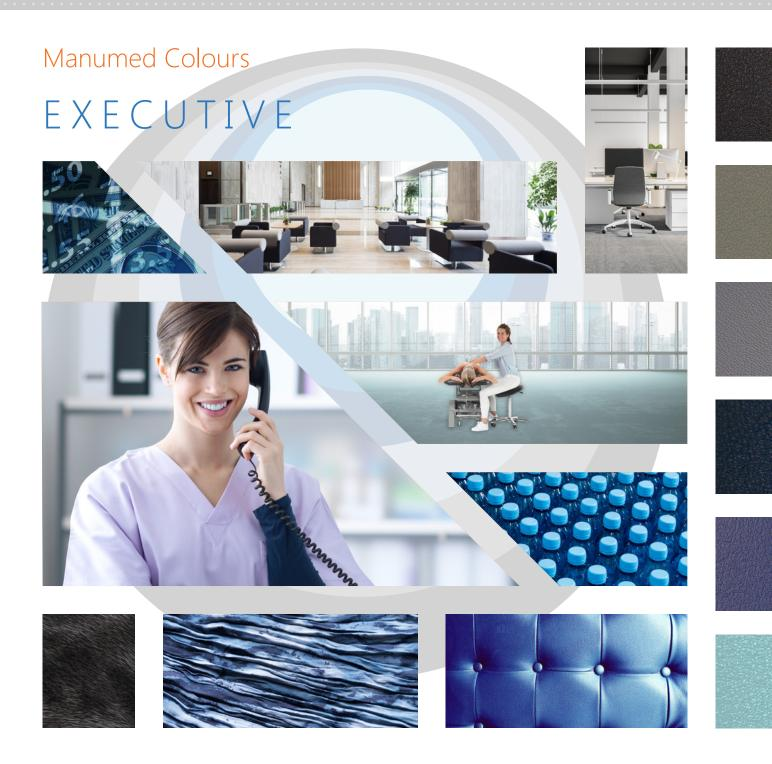
410 anthracit

406 petrol

407 cherry

408 terracotta

409 skin



012 black

213 grey

199 lavender

204 sirius blue

169 cornflower blue

170 baby blue

Frame colours

Ral 7035 grey

Ral 9005 black

Ral 9010 white





OPTIONS<sup>(1)</sup>

#### OPTIONS<sup>(1)</sup>

#### Upholstery options

Section Width	67 cm	80 cm
Standard 4 cm thick	S	S
DeLuxe 6 cm thick	0	0
Extra hard 4 cm thick	0	0
Extra soft 5,5 cm thick	0	0
Trapzium shaped leg section	S	O <sup>(2)</sup>
Rectangular shaped leg section	0	Χ







#### Foam density:

Standard: 38 Kg/m³
DeLuxe: 38 Kg/m³
Extra hard: 70 Kg/m³

Extra soft:  $4 \text{ cm } 38 \text{ Kg/m}^3 + 1,5 \text{ cm } 30 \text{ Kg/m}^3$ 









Standard DeLuxe

Extra hard

Extra soft




#### $\mathsf{OPTIONS}^{(1)}$

#### Nose-hole

- A. Oblong nose-hole including plug (standard)
- B. Triangular shaped nose-hole (optional) exluding plug, please order seperately 1550813
- C. No nose-hole (optional)



1550813



#### Height adjustment

- A. Hydraulic (612 / 613)
- B. Electric (622 / 632 / 623) Footswitch (standard)
- C. Electric (622 / 632 / 623) All-around (optional)









 $\mathsf{OPTIONS}^{(1)}$ 

#### Lifting capacity

A. Electric - max. 200 kg (standard)

B. Electric - max 250 kg (optional)

C. Hydraulic max 200 kg








#### Optional features

Safety switch





#### ACCESSORIES

#### Paper roll holder and paper rolls

3450105	Paper roll holder for Manumed Comfort, for 50 & 60 cm rolls, mounted under headsection
3445280	Paper roll stand (floor type) for 50 & 60 cm rolls

3445278 Paper roll, width 50 cm, roll-length 150 m, per 5 rolls

3445279 Paper roll, width 60 cm, roll-length 150 m, per 5 rolls







3445278 / 3445279



#### ACCESSORIES

#### Fixation straps

3445023	Fixation strap with velcro fastener 120 cm
3445014	Fixation strap with velcro fastener 160 cm
3445015	Fixation strap with velcro fastener 240 cm
3445475	Fixation strap with safety lock 250 cm
3445474	Fixation strap with safety lock 350 cm



3445023



3445014 / 3445015



3450067 Raising set (30 mm)



3445474 / 3445475



3450067



Stools ACCESSORIES

3xxx010	Stool, height adjustable 40-53 cm
3xxx011	Stool, mobile, height adjustable 59-85 cm
3xxx012	Stool, mobile, provided with footrest, height adjustable 59-85 cm
3xxx013	Stool, mobile, anatomic seat, height adjustable 43-56 cm
3xxx020	Stool, mobile, saddle seat, height adjustable 59-85 cm



#### Available in all colours shown below






#### Rolls and cushions

#### ACCESSORIES

3xxx002	Halfroll, flat bottom, small, especially for the ankle	28x9x11 cm
3xxx003	Halfroll, flat bottom, large	56x16x18 cm
3xxx023	Massage roll	50x Ø15 cm
3xxx004	Neck cushion, hourglass type	30x15 cm
3xxx005	Massage cushion	30x28x8 cm
3xxx015	Wedge shaped cushion	50x30x15 cm



#### Available in all colours shown below





#### Rolls and cushions

ACCESSORIES


1550813	Plug for nosehole, triangular shaped (1)	16,5 x 21 cm

3445297 Wedge shaped, Kaltenborn, rubber model  $^{(1)}$  22,5 x 10,5 x 8,5 cm

3446161 Support bag with sand 1,2 kg <sup>(2)</sup> 15x25 cm










3446161



#### Couch covers

#### ACCESSORIES

3445240	Couch cover, with a cutaway for the nose	blue
3445241	Couch cover, with a cutaway for the nose	bordeaux
3445242	Couch cover, with a cutaway for the nose	white
3445244	Couch cover, with a cutaway for the nose	jade
3445249	Couch cover, with a cutaway for the nose	dark grey
3445250	Couch cover, with a cutaway for the nose	royal blue
3445261	Couch cover, without a cutaway for the nose	blue
3445034	Couch cover, without a cutaway for the nose	bordeaux
3445267	Couch cover, without a cutaway for the nose	white
3445262	Couch cover, without a cutaway for the nose	jade
3445248	Couch cover, without a cutaway for the nose	dark grey
3445247	Couch cover, without a cutaway for the nose	royal blue
3445259	Elastic straps for couch cover with clip fittings at both	ends, set of 3



















Comfort and convenience make this Manumed couch the ideal examination couch





